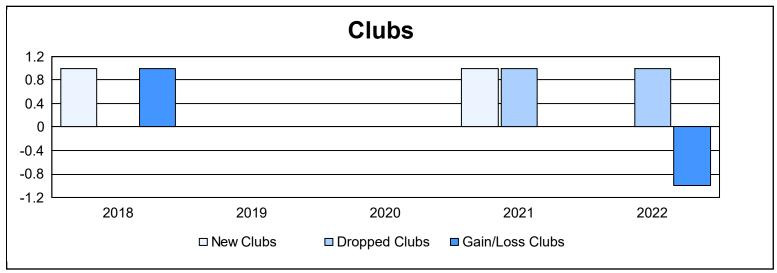
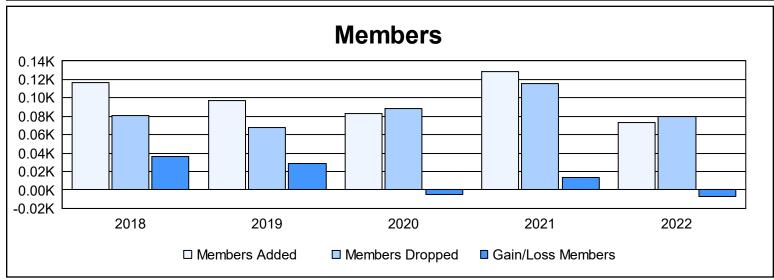
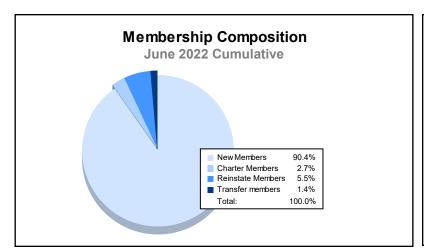
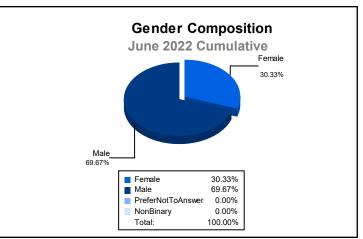
District 1 CN As of June 2022 Cumulative

Year	New Clubs	Dropped Clubs	Gain/ Loss Clubs	New Members	Charter Members	Reinstate Members	Transfer Members	Total Member Added	Total Members Dropped	Gain/ Loss Members
2017-2018	1	0	1	74	37	4	2	117	81	36
2018-2019	0	0	0	96	0	1	0	97	68	29
2019-2020	0	0	0	68	0	5	10	83	88	-5
2020-2021	1	1	0	94	30	5	0	129	115	14
2021-2022	0	1	-1	66	2	4	1	73	80	-7
Average	0	0	0	80	14	4	3	100	86	13









MBR0065 Page 2 of 2 5/5/2023 1:37:56PM